Zoom Events Prerequisites

Prerequisites for joining Zoom Events

- Zoom desktop client:
 - Windows: **5.7.6** or higher
 - macOS: **5.7.6** or higher
- Zoom mobile client
 - iOS: **5.7.6** or higher
 - Android: **5.7.6** or higher
- Zoom Events web browser:
 - Chromium Edge: **80** or higher
 - Google Chrome: **53.0.2785** or higher
 - Safari: 10.0.602.1.50 or higher
 - Firefox: 76 or higher
 - Internet Explorer: 10 or higher
 Note: Microsoft has <u>ended support for Internet Explorer (IE) 11</u> on August 17, 2021. Based on this date, Zoom has ended support for IE on September 30, 2021. Users can still use Zoom on IE after this date but we will no longer be supporting IE, fixing issues related to IE, or offering any customer support related to IE.
- Basic, Pro, Business, Enterprise, or Education account

Notes:

- There is a dependency with Windows' WebView package for Windows platform; while version **5.7.6** does support Zoom Events, it may cause a blank lobby experience for attendees.
- For attendee access to the latest Zoom Events and Webinar features, we highly encourage attendees to <u>update to the latest version</u> of the Zoom desktop client/mobile application.

Helpful Tips to Consider Navigating Zoom Events

- Please review the prerequisites above to see if your device is supported and use the email invitation you received to access the event hub.
- Sign in to Zoom <u>only using the email</u> you used to register for the event, which can be found in the Know Before You Go section of the email invitation. (Only this email will give you access to your ticket/event).
- Please note, if you have login/access to multiple zoom accounts, you must be logged out of those accounts in order to access the event. Those that are not properly logged in to the email in which they used to register for the event will receive and error message when trying to access the event hub.
- Zoom Events will allow you join the event from desktop computer's web browser or your mobile device. We **highly recommend** attendees join the event only using a desktop web browser.
- The ASCCC Events team has provided step by step examples to access the Zoom events hub below.

Logging in to Zoom Events

Helpful Zoom Event Resources and Screenshots Navigating the Event Hub

- You will receive an email invitation from Zoom Events with information about the event link, your role(s), your email address login, and device updates.
- The direct link to access your ticket to the event hub can be found in your email invitation to the event. Once you click on the "View Event", be sure to bookmark this so you can get easy access to resources and the full timeline of the schedule.

to me +	vreply-zoomevents@zoom.us>		■ 10:37 AM (5 minutes ago) 🏠
Sep 26 Mon pr			Agenda Mon ley % 2022 Po andre nexts Sam ACCCC has Meeting and Zoon Test Meeting ACCCC has Meeting Tam Eall Season Benources and the Website
		Event Organizer invited you to be Speaker Alternative Host for ASCCC Team Meeting Zoom Test.	
		ASCCC Team Meeting and Zoom Test	

Know Before You Go

- It's important to read the Know Before You Go to ensure you are logging in with the correct email address and update your Zoom to the newest version.
- Please note that the email address listed in the Know Before You Go section of the email is the only email that has access to Zoom Events. If the email address listed on there is incorrect or you would like to change it, you will need to reach out to <u>events@asccc.org</u> to correct the email address.

ASCCC Team Meeting and Zoom Test

View Event 🕐



By joining this event, you agree to Zoom's Event Participant Terms of Use and the Zoom Events Privacy Statement.

View Ticket

What are your roles?

Speaker

- The speaker bio will be displayed in event detail and lobby
- In your assigned 1 session(s):
- ✓ Mute/unmute yourself
- Start/stop your own video
 View All Q&A and respond

Alternative Host

- In your assigned 1 session(s):
- $\checkmark^{\,}$ Start the session on the Host's behalf

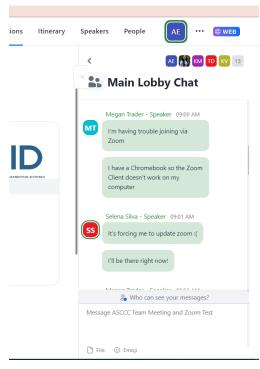
Know Before You Go!

- Sign in to Zoom as <u>kayla@asccc.org</u> (only this email can use this ticket)
- Update Zoom to the newest version to successfully join the event!
 Supported joining methods(see the session card's Join button): Zoom client, web browser.

Getting started as a Zoom Events Attendee

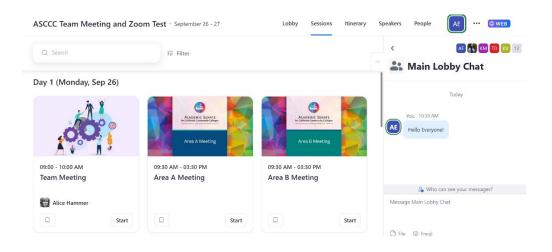
How to Use the Lobby Chat

- On the Lobby page, there will be a countdown to the event start time. In the meantime, attendees can use the Lobby Chat to communicate and dialogue with everyone.
- The Lobby chat will be accessible for all attendees prior to the event.
- This will be used as a general chat related to uploading or linking resources, tech support, and Zoom directory.



Create Your Schedule

- Once you've accessed the zoom event hub, zoom event allows you to customize your agenda for the conference.
- To view the entire conference agenda, select the "Sessions" tab. To add session to your agenda, select the bookmark symbol next to the session name. For additional information, click on the session name.
- To view your schedule, click on the "Itinerary" tab and your schedule outline for the conference program will appear. You can join and view the session by clicking on the session.



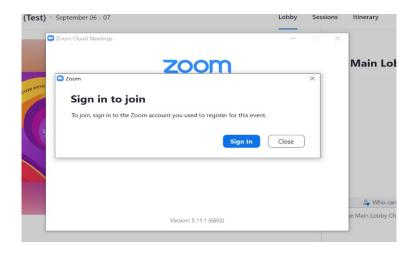
ASCCC 1	Team Meeting and	Zoom Test • September 26	5 - 27 Lobby	Sessions Itinerary	Speakers People AE ···· @ WEB
Q Sear	rch	章 Filter	Export Itinerary as ICS F	ile 🛓 🛛 All Days 👻	< 🔥 🕅 🕬 💷 🛛
	Day 1 Mon Sep 26		Day 2 Tue Sep 27		Today
9:00 AM	Team Meeting 09:00 - 10:00 AM	Area B Meeting			You 10:39 AM Hello Everyone!
10:00 AM		09:30 AM - 03:30 PM			The channel was renamed ASCCC Team Meeting and Test
11:00 AM					2 Who can see your messages?
12:00 PM					Message Main Lobby Chat
1:00 PM					🗅 File 🐵 Emoji

Joining a Session

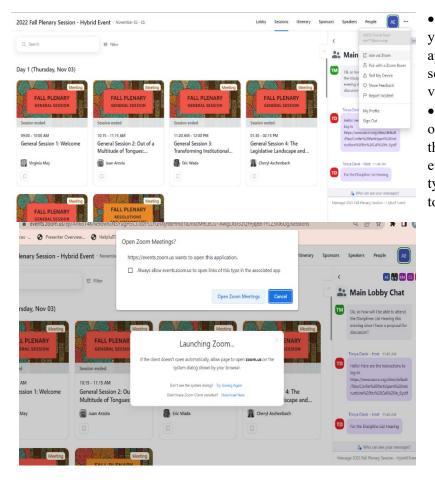
- Speakers/Moderators can start the session by clicking on the start button. Attendees are only able to join once the Speakers/Moderators hit start and will be placed in the waiting room until the session is ready to start.
- Attendees can click on the "Join" button on the session page to get in.

2022 Fall Plenary Session - Hybrid Event * November 03 - 05	Lobby	Sessions	Itiner	ary S	Sponse
FALL PLENARY GENERAL SESSION				×	-1
General Session 3: Transforming Institutional Use of Data • Uve 1120 AM - 1200 PM - Enc Wes			Join		1
In Progress					-
Thu Nov 3 11:20 AM - 12:00 PM General Session 3:	5	A A	▲ ⋒	-	

- When joining sessions, a pop up will occur asking to join through the app or stay on the web. You will then select to join through the app. If you opt to join sessions using your mobile device, you will be taken to the Zoom mobile app to navigate sessions.
- If you are not logged in to the session, you will receive a message asking you to log in the Zoom Account with the email address you've registered with. If you are not logged in to the correct email address, you will not have access to join the session.



Change to the App version



• For better viewing experience, you can join the event through the app. Click on the 3 dots ellipses to see more options and select "Join via Zoom".

• A pop up will occur asking to open the zoom meeting. Check on the box that says, "Always allow events.zoom.us to open links of this type in the associates app" and click to **Open Zoom Meetings**.

Test Session Checklist

- Find the email invitation link from Zoom Events
- ^a If you have multiple zoom accounts, make sure you are logged off of all other accounts and logged in to the zoom account with the email address you received the email invitation.
- If you would like to update the email address to a different zoom account, please email <u>events@asccc.org</u> before proceeding to the next step
- Click to view the ticket on the email and a new browser will pop up.
- Once you're in the Zoom Event browser page, you can click "Join Lobby" to view the event.
- ^D You can create your own itinerary and view all sessions on the tabs above.
- ^a You can use the Lobby Chat on the right-hand side to introduce yourself to fellow attendees.
- In the sessions tab, you will see the Test Session. You can click the join button on the session to get in.
- You will be asked to join through the web or through Zoom app. Click on the zoom app version for better user experience. You will then proceed into the meeting room and the view should look the same as a regular zoom meeting.
- ^a You can then exit the meeting once you see the screen that says you've completed the test session.

Note: If you get stuck on a step, you can view the step guide above or contact us at <u>events@asccc.org</u>